The Future of Language, Architecture, and Toolchains

Saturday, September 08, 2018

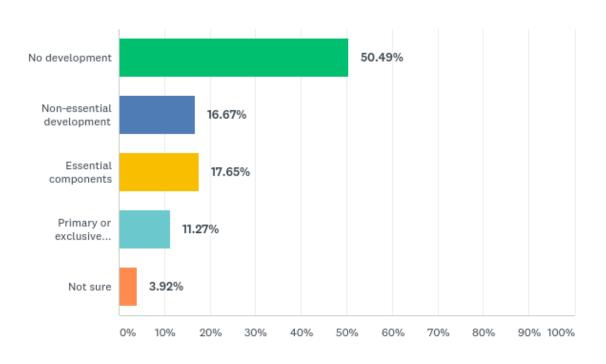
209

Total Responses

Date Created: Monday, December 11, 2017

Complete Responses: 193

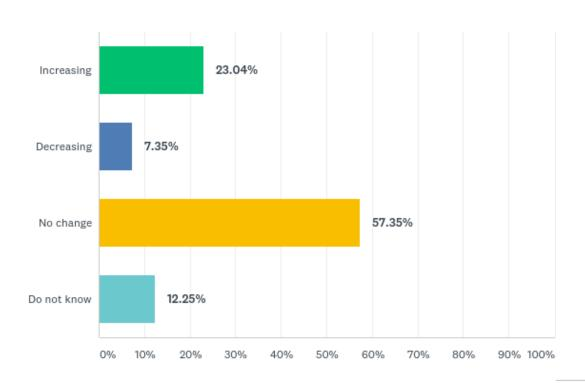
Q2: Does your organization currently develop Java (non-Android) applications?



Q2: Does your organization currently develop Java (non-Android) applications?

ANSWER CHOICES	RESPONSES	
No development	50.49%	103
Non-essential development	16.67%	34
Essential components	17.65%	36
Primary or exclusive development language	11.27%	23
Not sure	3.92%	8
TOTAL		204

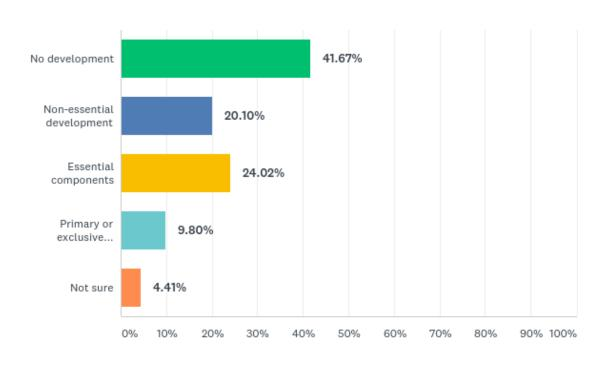
Q3: What is the organization's anticipated level of Java (non-Android) development in the next 24 months?



Q3: What is the organization's anticipated level of Java (non-Android) development in the next 24 months?

ANSWER CHOICES	RESPONSES	
Increasing	23.04%	47
Decreasing	7.35%	15
No change	57.35%	117
Do not know	12.25%	25
TOTAL		204

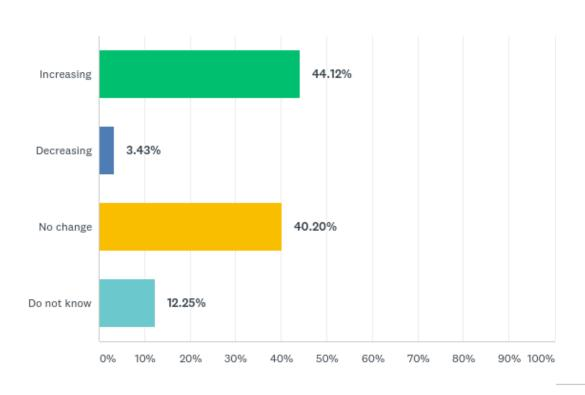
Q4: Does your organization currently develop Android applications?



Q4: Does your organization currently develop Android applications?

ANSWER CHOICES	RESPONSES	
No development	41.67%	85
Non-essential development	20.10%	41
Essential components	24.02%	49
Primary or exclusive development language	9.80%	20
Not sure	4.41%	9
TOTAL		204

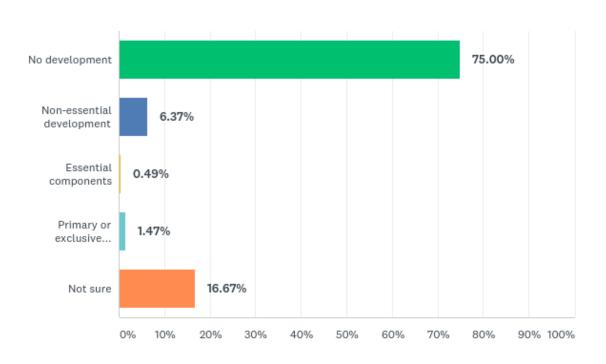
Q5: What is the organization's anticipated level of Android development in the next 24 months?



Q5: What is the organization's anticipated level of Android development in the next 24 months?

ANSWER CHOICES	RESPONSES	
Increasing	44.12%	90
Decreasing	3.43%	7
No change	40.20%	82
Do not know	12.25%	25
TOTAL		204

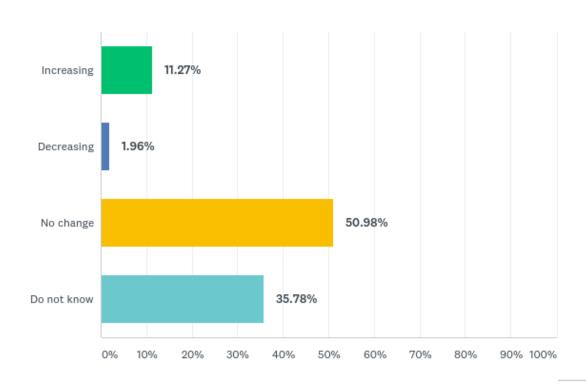
Q6: Does your organization currently develop Kotlin applications?



Q6: Does your organization currently develop Kotlin applications?

ANSWER CHOICES	RESPONSES	
No development	75.00%	153
Non-essential development	6.37%	13
Essential components	0.49%	1
Primary or exclusive development language	1.47%	3
Not sure	16.67%	34
TOTAL		204

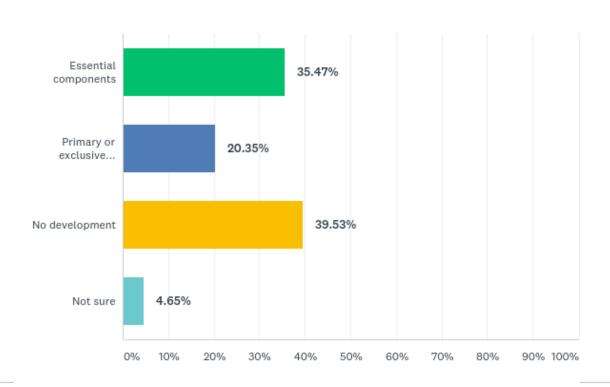
Q7: What is the organization's anticipated level of Kotlin development in the next 24 months?



Q7: What is the organization's anticipated level of Kotlin development in the next 24 months?

ANSWER CHOICES	RESPONSES	
Increasing	11.27%	23
Decreasing	1.96%	4
No change	50.98%	104
Do not know	35.78%	73
TOTAL		204

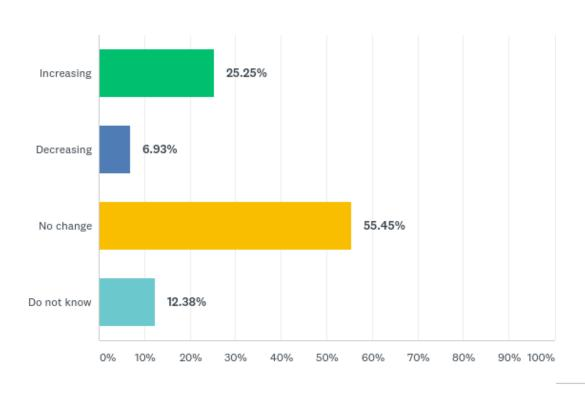
Q8: Does your organization currently develop C/C++ applications?



Q8: Does your organization currently develop C/C++ applications?

ANSWER CHOICES	RESPONSES	
Essential components	35.47%	61
Primary or exclusive development language	20.35%	35
No development	39.53%	68
Not sure	4.65%	8
TOTAL		172

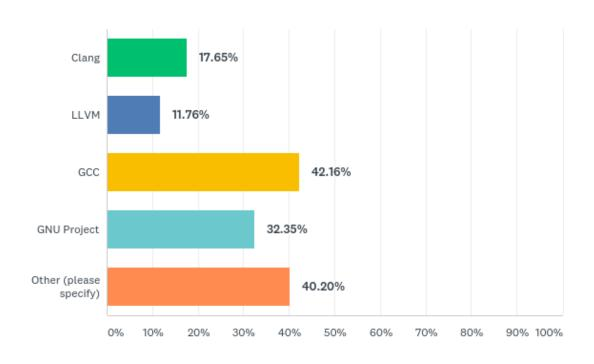
Q9: What is the organization's anticipated level of C/C++ development in the next 24 months?



Q9: What is the organization's anticipated level of C/C++ development in the next 24 months?

ANSWER CHOICES	RESPONSES	
Increasing	25.25%	51
Decreasing	6.93%	14
No change	55.45%	112
Do not know	12.38%	25
TOTAL		202

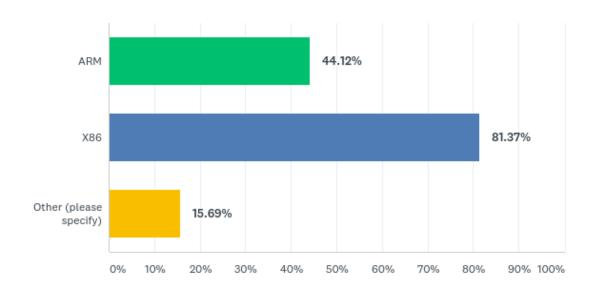
Q10: Which Toolchain(s) are you using for C/C++ development? Select all that apply.



Q10: Which Toolchain(s) are you using for C/C++ development? Select all that apply.

ANSWER CHOICES	RESPONSES	
Clang	17.65%	18
LLVM	11.76%	12
GCC	42.16%	43
GNU Project	32.35%	33
Other (please specify)	40.20%	41
Total Respondents: 102		

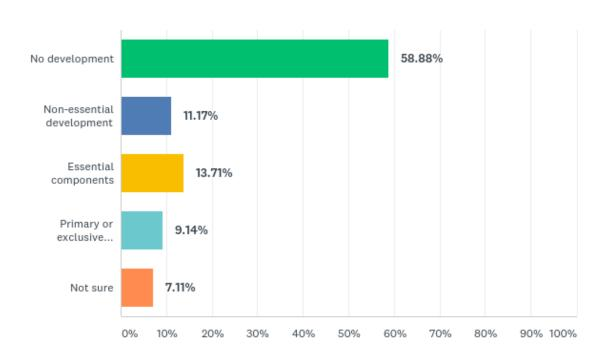
Q11: What are the target architecture(s) for your C/C++ applications? Select all that apply.



Q11: What are the target architecture(s) for your C/C++ applications? Select all that apply.

ANSWER CHOICES	RESPONSES	
ARM	44.12%	45
X86	81.37%	83
Other (please specify)	15.69%	16
Total Respondents: 102		

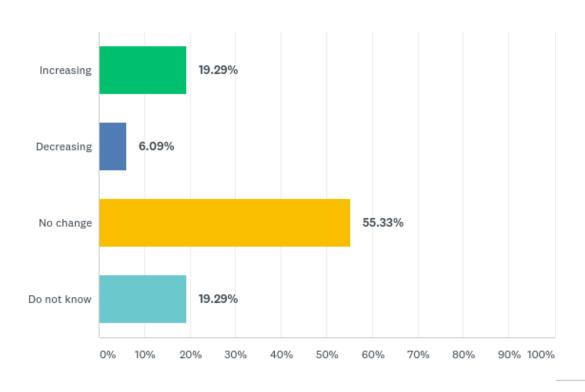
Q12: Does your organization currently develop Objective C applications?



Q12: Does your organization currently develop Objective C applications?

ANSWER CHOICES	RESPONSES	
No development	58.88%	116
Non-essential development	11.17%	22
Essential components	13.71%	27
Primary or exclusive development language	9.14%	18
Not sure	7.11%	14
TOTAL		197

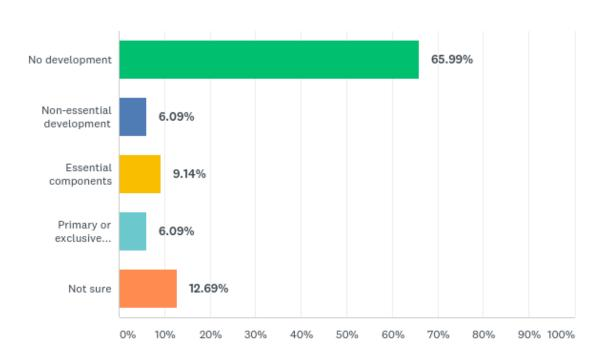
Q13: What is the organization's anticipated level of Objective C development in the next 24 months?



Q13: What is the organization's anticipated level of Objective C development in the next 24 months?

ANSWER CHOICES	RESPONSES	
Increasing	19.29%	38
Decreasing	6.09%	12
No change	55.33%	109
Do not know	19.29%	38
TOTAL		197

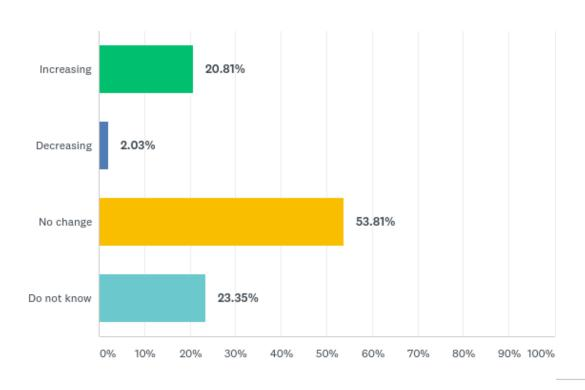
Q14: Does your organization currently develop Swift applications?



Q14: Does your organization currently develop Swift applications?

ANSWER CHOICES	RESPONSES	
No development	65.99%	130
Non-essential development	6.09%	12
Essential components	9.14%	18
Primary or exclusive development language	6.09%	12
Not sure	12.69%	25
TOTAL		197

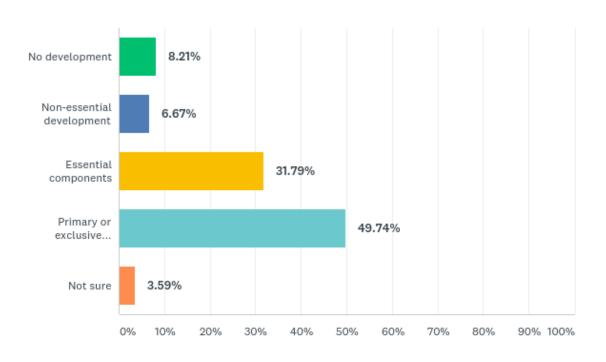
Q15: What is the organization's anticipated level of Swift development in the next 24 months?



Q15: What is the organization's anticipated level of Swift development in the next 24 months?

ANSWER CHOICES	RESPONSES	
Increasing	20.81%	41
Decreasing	2.03%	4
No change	53.81%	106
Do not know	23.35%	46
TOTAL		197

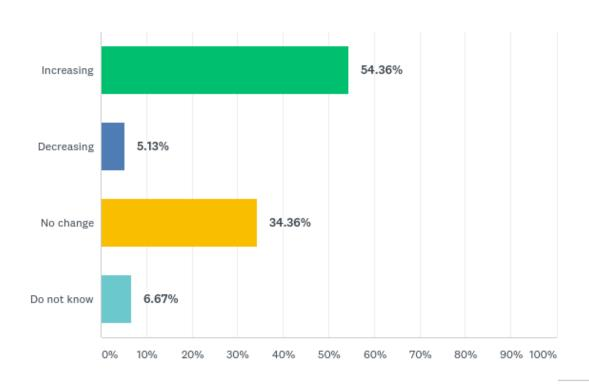
Q16: Does your organization currently develop .NET Framework Classic applications?



Q16: Does your organization currently develop .NET Framework Classic applications?

ANSWER CHOICES	RESPONSES	
No development	8.21%	16
Non-essential development	6.67%	13
Essential components	31.79%	62
Primary or exclusive development language	49.74%	97
Not sure	3.59%	7
TOTAL		195

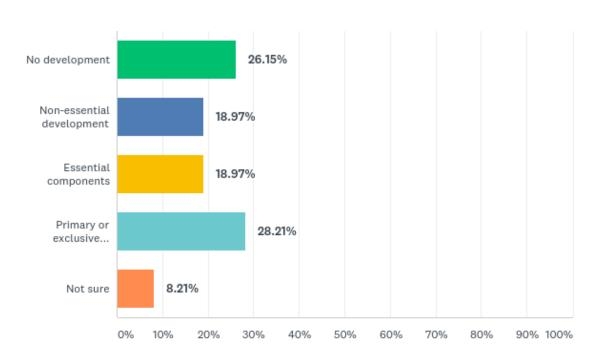
Q17: What is the organization's anticipated level of .NET Framework Classic development in the next 24 months?



Q17: What is the organization's anticipated level of .NET Framework Classic development in the next 24 months?

ANSWER CHOICES	RESPONSES	
Increasing	54.36%	106
Decreasing	5.13%	10
No change	34.36%	67
Do not know	6.67%	13
TOTAL		195

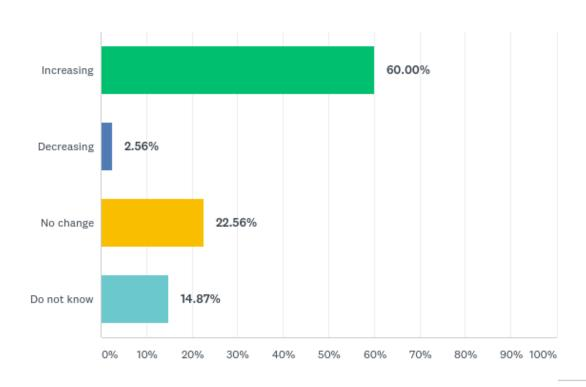
Q18: Does your organization currently develop .NET Core applications?



Q18: Does your organization currently develop .NET Core applications?

ANSWER CHOICES	RESPONSES	
No development	26.15%	51
Non-essential development	18.97%	37
Essential components	18.97%	37
Primary or exclusive development language	28.21%	55
Not sure	8.21%	16
TOTAL		195

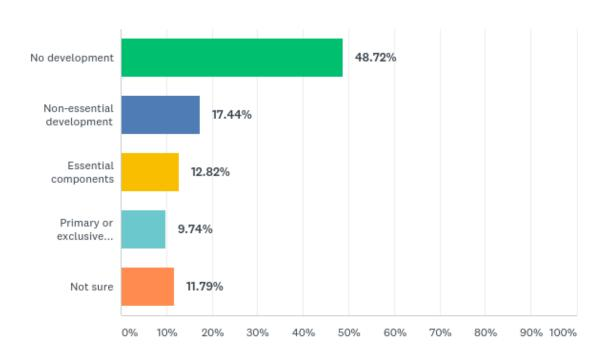
Q19: What is the organization's anticipated level of .NET Core development in the next 24 months?



Q19: What is the organization's anticipated level of .NET Core development in the next 24 months?

ANSWER CHOICES	RESPONSES	
Increasing	60.00%	117
Decreasing	2.56%	5
No change	22.56%	44
Do not know	14.87%	29
TOTAL		195

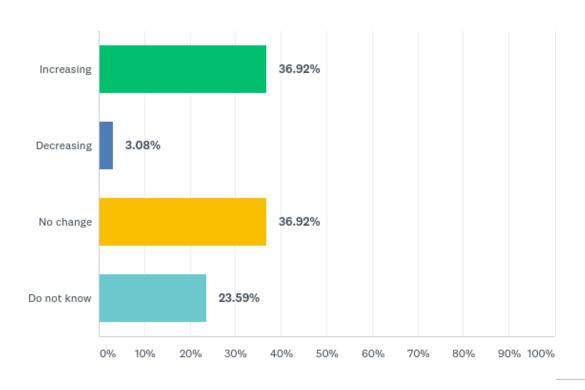
Q20: Does your organization currently develop Xamarin applications?



Q20: Does your organization currently develop Xamarin applications?

ANSWER CHOICES	RESPONSES	
No development	48.72%	95
Non-essential development	17.44%	34
Essential components	12.82%	25
Primary or exclusive development language	9.74%	19
Not sure	11.79%	23
TOTAL		195

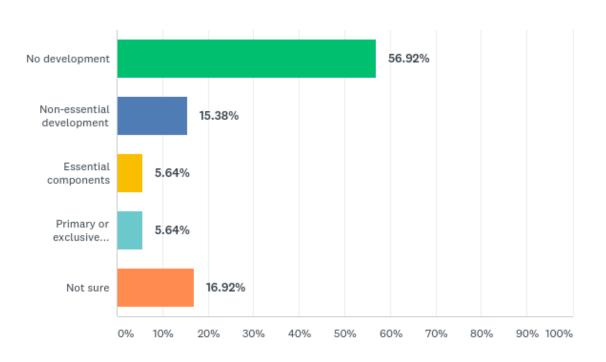
Q21: What is the organization's anticipated level of Xamarin development in the next 24 months?



Q21: What is the organization's anticipated level of Xamarin development in the next 24 months?

ANSWER CHOICES	RESPONSES	
Increasing	36.92%	72
Decreasing	3.08%	6
No change	36.92%	72
Do not know	23.59%	46
TOTAL		195

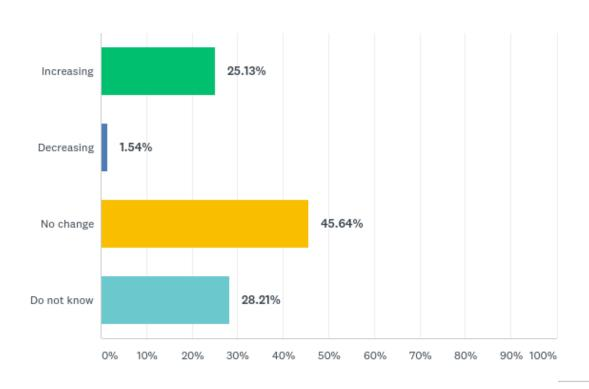
Q22: Does your organization currently develop UWP applications?



Q22: Does your organization currently develop UWP applications?

ANSWER CHOICES	RESPONSES	
No development	56.92%	111
Non-essential development	15.38%	30
Essential components	5.64%	11
Primary or exclusive development language	5.64%	11
Not sure	16.92%	33
TOTAL		195

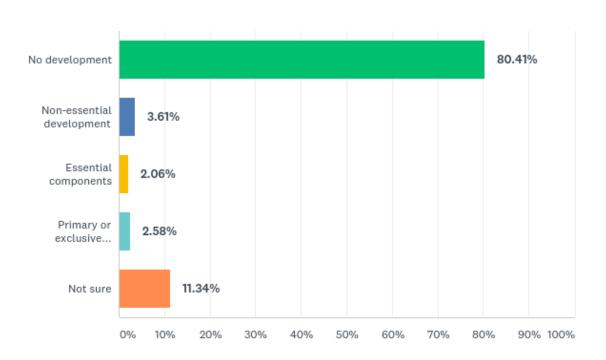
Q23: What is the organization's anticipated level of UWP development in the next 24 months?



Q23: What is the organization's anticipated level of UWP development in the next 24 months?

ANSWER CHOICES	RESPONSES	
Increasing	25.13%	49
Decreasing	1.54%	3
No change	45.64%	89
Do not know	28.21%	55
TOTAL		195

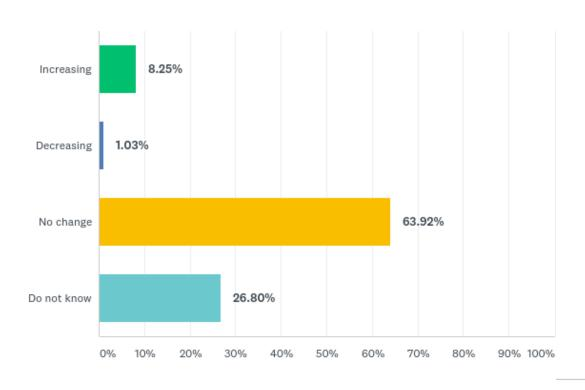
Q24: Does your organization currently develop F# applications?



Q24: Does your organization currently develop F# applications?

ANSWER CHOICES	RESPONSES	
No development	80.41%	156
Non-essential development	3.61%	7
Essential components	2.06%	4
Primary or exclusive development language	2.58%	5
Not sure	11.34%	22
TOTAL		194

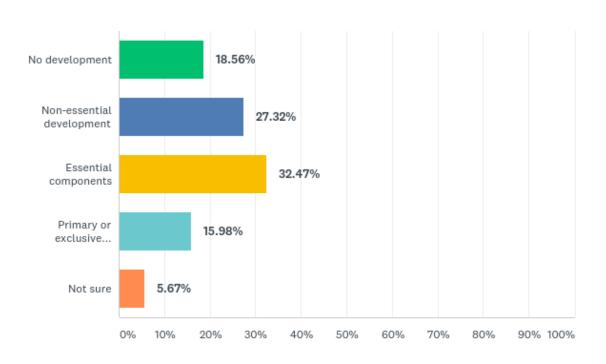
Q25: What is the organization's anticipated level of F# development in the next 24 months?



Q25: What is the organization's anticipated level of F# development in the next 24 months?

ANSWER CHOICES	RESPONSES	
Increasing	8.25%	16
Decreasing	1.03%	2
No change	63.92%	124
Do not know	26.80%	52
TOTAL		194

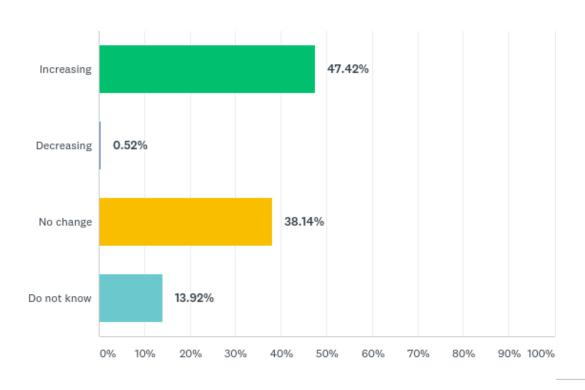
Languages (e.g.JavaScript, Perl, PHP, Python, Ruby, R) applications?



Languages (e.g.JavaScript, Perl, PHP, Python, Ruby, R) applications?

ANSWER CHOICES	RESPONSES	
No development	18.56%	36
Non-essential development	27.32%	53
Essential components	32.47%	63
Primary or exclusive development language	15.98%	31
Not sure	5.67%	11
TOTAL		194

(e.g.JavaScript, Perl, PHP, Python, Ruby, R) development in the next 24 months?



(e.g.JavaScript, Perl, PHP, Python, Ruby, R) development in the next 24 months?

ANSWER CHOICES	RESPONSES	
Increasing	47.42%	92
Decreasing	0.52%	1
No change	38.14%	74
Do not know	13.92%	27
TOTAL		194